# **Smart Funds**

# Smart Cautious Fund (S GBP)





# 31 May 2025

# Capital at risk

The value of investments and the income from them can fall as well as rise and you may not receive back the original amount invested.

# **Key information**

Reporting date: 31 May 2025 Launch date: 07 January 2022

Fund size: £8.2M

**Recommended minimum holding period: 5 years** - This Fund may not be appropriate for investors who plan to withdraw their money before the end of the recommended minimum holding period.

Ongoing Charges Figure (OCF): 0.29% for the S GBP class. This includes the ongoing costs of the fund, such as the Investment Management (IM) fee and daily operational expenses.

**UK Transaction costs: 0.06%** – this represents the implicit and explicit costs that have been incurred due to trading within the fund. Calculated based on the FCA methodology.

Comparators: UK CPI + 1.5% and ARC Sterling Balanced Asset PCI - The comparators shown are to help you understand your portfolio's performance relative to a benchmark portfolio with similar risk

Fund yield: This share class does not distribute

Dividend dates: This share class does not distribute

**Performance calculations:** All performance is sourced from Morningstar as of the reporting date, they do not include any tax but does include the OCF. If there are any dividends it is assumed they are reinvested.

For the avoidance of doubt, if you decide to invest, you will be buying units/shares in the Fund and will not be investing directly in the underlying assets of the Fund.

### **Smart Funds**

The Smart funds combine active asset allocation decisions with low cost investments such as Exchange Traded Funds (ETFs) to deliver our best investment thinking in a cost-effective and tax efficient structure. With five different strategies, each fund is linked to our sophisticated risk profiling process to ensure investors have exposure to the optimal blend of available asset classes. Drawing on the expertise of our extensive internal research resource and overseen by a dedicated team of the firms most senior investment professionals, each fund is dynamically re-balanced to meet a range of clearly articulated inflation plus return targets.

# Investment objectives of the fund

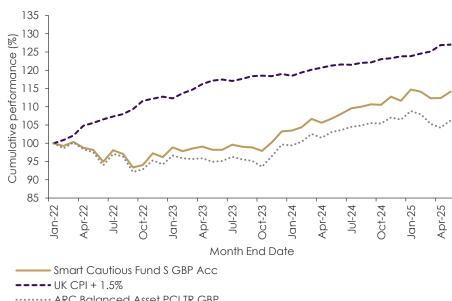
The fund's objective is to provide a moderate level of capital growth in real terms by investing primarily in exchange traded products and tracker funds to gain exposure to the investment market.

It has a sizeable allocation to equities, but also has exposure to fixed income and may have exposure to other non-equity asset classes.

# Cumulative performance (%)

Cumulative performance (total / aggregated return over the period) can often be a useful indication as to what an investment has achieved in nominal terms (i.e., not accounting for inflation) over a defined period. The since launch performance data covers the period from Launch Date to the Reporting Date (detailed within the Key Information section).

The chart shown below aims to inform you how the portfolio has performed since inception against the appropriate comparators and represents the portfolio's ongoing performance. The comparators used are for comparison purposes only to help you understand the performance of your portfolio relative to an appropriate benchmark portfolio with similar levels of risk.



······ ARC Balanced Asset PCI TR GBP

All figures shown refer to the past and past performance is not a reliable indicator of future results.

#### **Investment Team**

#### **Lead Fund Manager**

#### **Dan Caps**

Dan has over 15 years' experience running passive and factor-based strategies. As well as co-managing the Smart range on Bestinvest, Dan runs the Evelyn Partners Index MPS range. Dan is a CFA Charterholder.

#### **Deputy Fund Managers**

#### **Ian Kenny**

lan joined Evelyn Partners in 1997 and qualified as a Chartered Certified Accountant in 2001. Ian has been the lead manager of multiple Fixed Interest Funds and contributes fixed income guidance and specialism across the firm. Ian has a BSc in Human Geography and an MSc in International Business & Economic Development he is also Member of the CISI and is a CFA Charterholder.

#### **Jonathan Clatworthy**

Jonathan is a specialist in global investment, factor investing and building low-cost strategies. He is head of Passive Fund Research for Evelyn Partners, and cochair of the Collectives Investment Group.

# 12 months rolling performance (%)

The rolling performance below covers 12-month periods to the Reporting Date for each of the years shown. This table aims to inform you how investment returns can fluctuate over different 12-month periods.

1 year to the end of:	May 25	May 24	May 23	May 22	May 21
Smart Cautious Fund S GBP Acc	6.9	8.7	0.0	N/A	N/A
UK CPI + 1.5%	4.7	3.5	10.3	10.7	3.6
ARC Sterling Balanced Asset PCI	3.7	7.9	-2.7	-1.7	11.9

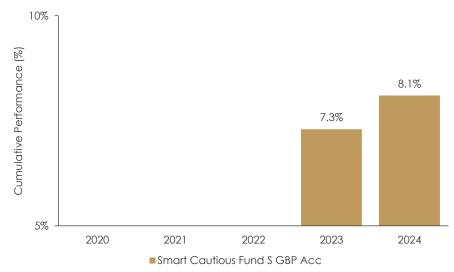
# Long-term performance (%)

The longer-term performance table shows you the cumulative performance of the portfolio to the Reporting Date for a range of time periods starting at 3 months and increasing to 5 years. This table aims to inform you how investing in the portfolio for longer periods of time could impact the performance of your investment.

Holding Period:	3 Months	6 Months	1 Years	3 Years	5 Years
Smart Cautious Fund S GBP Acc	0.0	1.2	6.9	16.2	N/A
UK CPI + 1.5%	2.0	3.0	4.7	19.6	37.2
ARC Sterling Balanced Asset PCI	-1.6	-0.8	3.7	8.9	19.9

# Calendar year returns

The chart below shows the portfolio's performance as a percentage loss or gain per calendar year since inception. This table aims to inform you how investment returns can fluctuate for each of the calendar years. If there is not a full year's performance the year is not shown on the chart.



# **Key Risks**

Details of all risks and further information can be found in the section of the Prospectus entitled "Risk Factor". Found here: www.evelyn.com/services/funds/ However key risks are outlined below:

Liquidity risk: In difficult market conditions, the Fund may not be able to buy and sell investments at the best time or at a fair price. This could affect the Fund's performance, potentially reducing your returns. Furthermore, if a significant proportion of the Fund's investments suspend trading or defer trades placed the Fund may in turn be suspended or defer payments to investors.

All figures shown refer to the past and past performance is not a reliable indicator of future results.

#### Share classes of this Fund

This Factsheet provides the representative performance for the below share classes.

Class Name	ISIN	Initial Charge	Minimum Investment
S GBP Accumulation	IE000G0FVN09	0.00%	£1,000

# **Key Risks. Continued**

Derivative counterparty risk: The Fund can use over the counter (OTC) derivatives, these are derivatives not traded openly on an exchange and instead are traded privately directly between a buyer and seller, who are referred to as counterparties. These derivatives are used to reduce the impact of holding investments in other currencies (hedging). There is a risk that, one of the counterparties will not be able to pay the money owed to the Fund in the course of carrying out an OTC derivatives trade. In this event your return could be reduced.

Credit risk: The Fund can invest directly in bonds, these carry the risk that the company, country or other entity issuing the bond will be unable to make the interest or any other payments it has committed to. This risk is higher for lower quality, non-investment grade and unrated bonds. However, these bonds typically provide a greater return than lower risk bonds.

**Emerging market risk:** The Fund can be exposed to emerging markets which Compared to more established economies, investments in emerging markets may be subject to greater volatility. Under certain market conditions assets may be difficult to sell.

Foreign-exchange risk: When investments are made in overseas securities, movements in exchange rates may have an effect on the value of that investment.

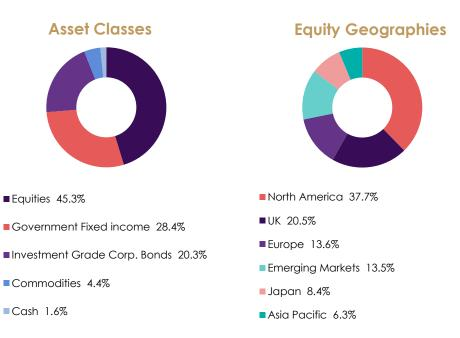
Operational risk: The Fund is exposed to the risk of bankruptcy of those that act on behalf of the Fund or hold assets on behalf of the Fund. Investors should also note that compensation under the UK Financial Services Compensation Scheme and the Irish Investor Compensation Scheme will also not be available in relation to the Fund.

# Top ten holdings

Holding	Weight
VANGUARD GLOBAL SHORT-TERM CORPORATE BOND INDEX FUND	11.2%
VANGUARD UK SHORT-TERM IG BD IDX FD	9.1%
LYXOR CORE UK EQUITY ALL CAP (DR) ETF	6.3%
TSY INFL IX N-B 0.25% 15-07-29	6.2%
XTRACKERS S&P 500 EQUAL WEIGHT ETF	6%
ISHARES S&P 500 SWAP ETF	5.3%
ISHARES EDGE MSCI EM MINI VOL ETF	5.2%
VANGUARD GLOBAL STOCK INDEX FUND	5.1%
TSY INFL IX N-B 0.5% 15-01-28	4.7%
INVESCO PHYSICAL GOLD ETC	4.4%

# Asset allocation & geographic equity allocation

The charts below show the portfolio's split by asset class (left) and the equity exposure by geographical region (right). All holdings are as at the Reporting Date and rounded to nearest 0.1%.



To find out more **please contact your financial adviser** for more information. If you do not have a financial adviser, call **020 7189 2400**. You can also visit

www.evelyn.com/services/funds were further fund documents can be found.

# Important Information

You are required to read the Key Investor Information Document (KIID) before making an investment. The KIID, prospectus and supplements for all funds are available in English free of charge at www.evelyn.com/services/funds/ or by calling 020 3131 6197. Summary of Investor Rights documentation in English can be found at www.waystone.com/waystone-policies/.

The Evelyn Smart Cautious Fund is a sub-fund of the Evelyn Partners UCITS ICAV, an open-ended Irish collective asset management vehicle which is constituted as an umbrella fund with segregated liability between Funds and with variable capital and authorised under UCITS Regulations. The Evelyn Partners UCITS ICAV is administered by Citibank Europe plc. The Management Company (ManCo) is Waystone Management Company (IE) Limited which is authorised in Ireland and regulated by the Central Bank of Ireland. The ManCo may decide to terminate the arrangements made for the marketing of the Fund.

This document contains information believed to be reliable but no guarantee, warranty or representation, express or implied, is given as to their accuracy or completeness. This is neither an offer nor a solicitation to buy or sell any investment referred to in this document. Evelyn Partners Investment Management Services Limited documents may contain future statements which are based on our current opinions, expectations and projections. Evelyn Partners Investment Management Services Limited does not undertake any obligation to update or revise any future statements. Actual results could differ materially from those anticipated. Appropriate advice should be taken before entering into transactions. Evelyn Partners Investment Management Services Limited is unable to assess or provide advice on the suitability of this profile for individual circumstances. No consideration has been given to the suitability of any investment profile for the particular needs of any recipient. Evelyn Partners Investment Management Services Limited will not be responsible to any other person for providing the protections afforded to retail investors or for advising on any investment, as a result of using this information.