# Evelyn Partners International Sustainable Adventurous Portfolio EUR



31 March 2024

**Capital at Risk.** The value of investments and the income from them can fall as well as rise and you may not receive back the original amount invested. Please read the important information overleaf.

## Portfolio objective

Appropriate for an investor with a four-year time horizon or more, who seeks medium volatility of returns, is comfortable having typically around 75% of their portfolio in equities. The projected annualised rate of return over the long term is EU CPI +3%.

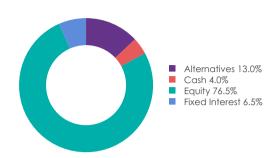
### Risk

Investors should be able tolerate a loss of up to 20% of the value of their portfolio in any one year, based on the assumption of 95% probability.

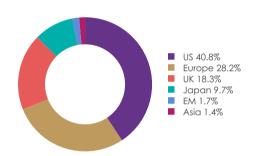
# Performance 1



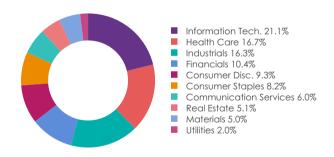
## Asset breakdown



## **Equity Geographic breakdown**



## **Equity Sector breakdown**



Figures may not add to 100% due to rounding.

	Cumulative (%)			Rolling 12m (%)		
	3m	YTD	lyr	Since launch ⁵	2023	2024
Portfolio	4.65	4.65	6.29	1.72	-4.29	6.29
Benchmark <sup>2</sup>	1.77	1.77	5.43	15.82	9.85	5.43
Peer Group <sup>3</sup>	5.39	5.39	12.03	4.46	-6.75	12.03

Past performance is not a guide to future performance.

	Portfolio %
Alternatives	13.00
Absolute Return	4.00
JPM Global Macro Sustainable Fd	2.00
Trojan Ethical Fund	2.00
Real Assets	9.00
Schroder Global Cities	1.50
Greencoat Renewables	3.00
Invesco Physical Gold ETC	3.00
ATLAS Global Infrastructure	1.50
Cash	4.00
Euro	4.00
Equity	76.50
Asia	6.00
Stewart Investors AP Sustainability Fund	6.00
Emerging Markets	4.00
Stewart Investors Global Emerging Markets Sustainable	4.00
Europe  Carmiana a Partfalia Cranda	<b>10.00</b> 5.00
Carmignac Portfolio Grande Stewart Investors European Sustainability Fund	5.00
Global	41.50
Montanaro Better World	3.00
Fundsmith Sustainable Equity Fund	8.50
Schroder ISF Global Sustainable Value	8.00
BMO Responsible Global Equity	6.50
Impax Environmental Markets	6.00
Federate Hermes Sustainable	5.00
RobecoSAM Smart Materials Equities	4.50
Japan	4.00
Xtrackers ESG MSCI Japan ETF	4.00
North America	6.00
Brown Advisory US Sustainable Growth	6.00
United Kingdom	5.00
Montanaro UK Income	5.00
Fixed Interest	6.50
Corporate / Strategic	2.50
Vontobel TwentyFour Sustainable Bd  Government Bonds	2.50 <b>2.00</b>
iShares EUR Govt Bond 3-5 Year UCITS ETF	2.00
Inflation Linked	2.00 2.00
Lyxor Core US TIPS (DR) ETF	2.00
Lyxor Core os iii s (DK) Eli	2.00
Portfolio volatility - standard deviation (ann), since launch 5	11.8%
Benchmark volatility - standard deviation (ann), since launch <sup>5</sup>	1.7%
Estimated yield (as at 31.03.24) <sup>4</sup>	0.79%
Estimated underlying holdings charges (as at 31.12.23) 4	0.76%

Evelyn Partners charge

#### Important notes:

Source Evelyn Partners / FactSet as at 31.03.24. Periods over one year are annualised. Performance data is, net of underlying fund charges and Evelyn Partners' 0.30% investment management charge prior to 01.04.23 but gross of Evelyn Partners' investment management charge thereafter.

<sup>2</sup> Euro Zone HICP +3%.

#### Important information:

- The performance data shown herein is modelled and provided for information purposes only and may not be representative of any individual portfolio that follows this strategy.
- The value of investments and the income from them can fall as well as rise and you may not receive back the original amount invested.
- Past performance is not a guide to future performance.
- There can be no assurance that any portfolio will achieve its investment objective, the target return or any volatility target. Any target return or volatility target shown is neither guaranteed nor binding on the Manager.
- The asset allocation for the Evelyn Partners International offering is wholly constructed utilising non UK Situs Assets.

This document contains information from sources believed to be reliable but no guarantee, warranty or representation, express or implied, is given as to its accuracy or completeness. This is neither an offer nor a solicitation to buy or sell any investment referred to in this document. Evelyn Partners International Limited ("Evelyn Partners") documents may contain future statements which are based on our current opinions, expectations and projections. Evelyn Partners does not undertake any obligation to update or revise any future statements. Actual results could differ materially from those anticipated. Appropriate advice should be taken before entering into any transactions. No responsibility can be accepted for any loss arising from action taken or refrained from based on this publication. The officers, partners, directors and employees of Evelyn Partners, and affiliated companies and/or their officers, directors and employees may own or have positions in any investment mentioned herein or any investment related thereto and may trade in any such investment. Evelyn Partners International Limited is regulated by the Jersey Financial Services Commission.

0.3%

<sup>&</sup>lt;sup>3</sup> ARC Steady Growth Asset PCI EUR

<sup>&</sup>lt;sup>4</sup> Underlying holdings charges represent the weighted average of historic costs, source Morningstar.

<sup>&</sup>lt;sup>5</sup> Launch date 01.04.22.