Evelyn Partners International Balanced EUR



31 March 2024

Capital at Risk. The value of investments and the income from them can fall as well as rise and you may not receive back the original amount invested. Please read the important information overleaf.

Portfolio objective

Appropriate for an investor with a four-year time horizon or more, who seeks medium volatility of returns, is comfortable having typically around 55% of their portfolio in equities. The projected annualised rate of return over the long term is EU CPI +2%.

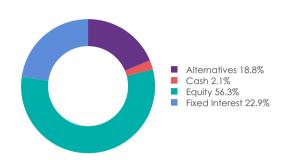
Risk

Investors should be able tolerate a loss of up to 15% of the value of their portfolio in any one year, based on the assumption of 95% probability.

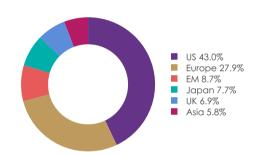
Performance 1



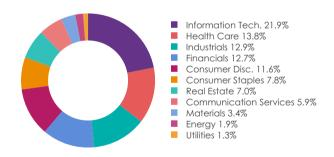
Asset breakdown



Equity Geographic breakdown



Equity Sector breakdown



Figures may not add to 100% due to rounding.

	Cumulative (%)					Rolling 12m (%)			
	3m	YTD	1 yr	3yr	Since launch ⁵	2021	2022	2023	2024
Portfolio	5.67	5.67	11.33	6.75	17.75	27.21	2.80	-6.73	11.33
Benchmark ²	1.53	1.53	4.44	24.47	28.92	3.36	9.48	8.86	4.44
Peer Group ³	3.64	3.64	8.68	3.50	9.49	19.84	1.88	-6.52	8.68

Past performance is not a guide to future performance.

	Portfolio %
Alternatives	18.75
Absolute Return	9.38
Blackrock Global Event Driven	5.21
Fulcrum Diversified Absolute Return	4.17
Real Assets	9.38
Schroder Global Cities	3.13
Greencoat Renewables	3.13
iShares Physical Gold	3.13
Cash	2.08
Euro	2.08
Equity	56.25
Asia	2.08
Fidelity Asia Smaller Companies	2.08
Asia Pacific	6.25
Schroder Asian Total Return	3.13
Veritas Asia	3.13
Europe	14.58
Vanguard FTSE Dev Europe ex UK	8.33
BlackRock Continental European Flex	6.25
Global	10.42
Fundsmith Equity Feeder Fund	5.21
Guinness Global Equity Income	3.13
AB International Health Care	2.08
Japan	4.17
JP Morgan Japan Equity	4.17
North America	15.63
Vanguard S&P 500 ETF	6.25
Edgewood US Select Growth	5.21
GQG Partners US Equities	4.17
United Kingdom	3.13
Montanaro UK Income	3.13
Fixed Interest	22.92
Corporate / Strategic Bonds	4.17
TwentyFour Strategic Income	4.17
Government Bonds	14.58
iShares EUR Govt Bond 3-5 Year	6.25
Brown Advisory Glbl Sustainable TR	4.17
iShares USD Treasury Bond 3-7y Hdg	4.17
High Yield	4.17
Capital Group Global High Income Opps	4.17
Inflation Linked	0.00
Sanlam Global Inflation-Linked	0.00
Portfolio volatility - standard deviation (ann), since launch $^{\scriptscriptstyle 5}$	11.5%
Benchmark volatility - standard deviation (ann), since launch ⁵	1.9%
,	

Estimated yield (as at 31.03.24)

Evelyn Partners charge

Estimated underlying holdings charges (as at 31.03.24)

Important notes:

Source Evelyn Partners / FactSet as at 31.03.24. Periods over one year are annualised. Performance data is, net of underlying fund charges and Evelyn Partners' 0.30% investment management charge prior to 01.04.23 but gross of Evelyn Partners' investment management charge thereafter.

² Euro Zone HICP +2%

³ ARC EUR Balanced Asset PCI.

⁴ Underlying holdings charges and yield represents the weighted average of these, source Morningstar Direct.

⁵ Launch date 01.01.20.

Important information:

- The performance data shown herein is modelled and provided for information purposes only and may not be representative of any individual portfolio that follows this strategy.
- The value of investments and the income from them can fall as well as rise and you may not receive back the original amount invested.
- Past performance is not a guide to future performance.
- There can be no assurance that any portfolio will achieve its investment objective, the target return or any volatility target. Any target return or volatility target shown is neither guaranteed nor binding on the Manager.
- ARC Private Client Indices ("PCI") are based on historical information and past performance is not indicative of future performance. PCI are computed using a complex calculation and the results are provided for information purposes only and are not necessarily an indicator of suitability for your specific investment or other requirements. ARC does not guarantee the performance of any investment or portfolio or the return of an investor's capital or any specific rate of return. ARC accepts no liability for any investment decision made on the basis of the information contained in this factsheet
- The asset allocation for the Evelyn Partners International offering is wholly constructed utilising non UK Situs Assets.

This document contains information from sources believed to be reliable but no guarantee, warranty or representation, express or implied, is given as to its accuracy or completeness. This is neither an offer nor a solicitation to buy or sell any investment referred to in this document. Evelyn Partners International Limited ("Evelyn Partners") documents may contain future statements which are based on our current opinions, expectations and projections. Evelyn Partners does not undertake any obligation to update or revise any future statements. Actual results could differ materially from those anticipated. Appropriate advice should be taken before entering into any transactions. No responsibility can be accepted for any loss arising from action taken or refrained from based on this publication. The officers, partners, directors and employees of Evelyn Partners, and affiliated companies and/or their officers, directors and employees may own or have positions in any investment mentioned herein or any investment related thereto and may trade in any such investment. Evelyn Partners International Limited is regulated by the Jersey Financial Services Commission.

0.60%

0.3%